

Agenda

Pembroke Upper Ottawa Valley OPP Detachment Board Meeting

Chair: Mayor Gervais Thursday, January 30, 2025 Council Chambers 2:00 p.m.

- 1. Land Acknowledgement
- 2. Call to Order
- 3. Disclosure of Pecuniary Interest and General Nature Thereof
- 4. Approval of Agenda
- 5. Approval of Minutes
 - October 29, 2024
- 6. Business Arising from the Minutes
 - Insurance Update
- 7. OPP Report
 - a. OPP Detachment Commander's Update
 - Quarterly Report (October December 2024)
- 8. New Business
 - a. Election of Chair & Vice Chair*
 - b. 2025 Meeting Schedule
- 9. Correspondence
- 10. Date of Next Meeting
 - May 2025. When a date is solidified, it will be posted on the City of Pembroke website.
- 11. Motion to Adjourn

^{*=} no attachments

Pembroke Upper Ottawa Valley OPP Detachment Board Draft Meeting Minutes

City Hall, Council Chambers Pembroke, Ontario October 29, 2024 1:00 p.m.

Present:

Ron Gervais, Mayor Dezai Bair-Patel Patricia Lafreniere, Councillor Christine Reavie Michael St.Jean

Also Present:

Inspector Stephan Neufeld, OPP, (entered meeting at 1:20 p.m.) Acting Staff Sergent Mary, OPP Victoria Charbonneau, Recording Secretary

1. Land Acknowledgment

2. Call to Order

The Chair called the meeting to order at 1:02 p.m.

3. Disclosure of Pecuniary Interest & General Nature Thereof

There were no disclosures of pecuniary interest.

4. Approval of Agenda

Motion:

Moved by Michael St.Jean

Seconded by Councillor Lafreniere

That the agenda of the Pembroke Upper Ottawa Valley OPP Detachment Board meeting of October 29, 2024, be approved.

Carried

5. Approval of Minutes

• July 17, 2024

Motion:

Moved by Dez Bair-Patel

Seconded by Christine Reavie

That the minutes of the Pembroke Police Services Board meeting of July 17, 2024, be approved as circulated.

Carried

6. Business Arising from the Minutes

There was no business arising from the minutes.

7. OPP Report

- a. OPP Detachment Commander's Update
 - Quarterly Report (July September 2024)

Presented by Inspector Neufeld

The presentation and discussion included the following highlights:

- It was noted that the report is in a new format. It was clarified that the report and statistics are specific to Pembroke.
- Overall, this quarter 7.8% in violent crime trending 12% year to date (YTD) in violent crime
- Property crime 20% decrease this quarter YTD trending downwards at 6%
- Drug crime this quarter saw a decrease of 60% quarter YTD slight increase of 12%
- Motor vehicle collisions 47% overall YTD decrease of 17%
- Overdose statistics YTD slightly below 2023 with 38 occurrences in 2024 vs 27 occurrences in 2025
- There is a Victim Services Specialist now in house at the detachment. This
 position has proven invaluable along with having regular Victim Services office
 hours to connect victims to appropriate resources.

New Business

a. Fortification By-law – Director Sauriol (Planning, Building and By-law Enforcement)

The report was reviewed and discussion included the following highlights:

- The OPP were consulted in the drafting of the by-law
- The potential challenge of video surveillance cameras on private property and adjacent property owner's privacy. It was stated that should there be a dispute it would likely follow the complaint process.

Motion:

Moved by Councillor Lafreniere

Seconded by Michael St.Jean

That the by-law regarding the Fortification of Land be presented to the Planning and Development Committee of Council at its meeting of November 5, 2024 for their direction, as presented.

Carried

b. Automated Speed Enforcement – Clerk Charbonneau

The presentation and discussion included the following highlights:

- Questions were raised around the tolerance of ASE (e.g. 1 km over 10 km over) are we able to set the threshold
- Public perception of installation of this equipment
- In experience of the OPP, the cameras do work as a deterrent, however they should be placed in strategic locations with the objective of community safety

- That the Board and Council consult with public and or review data to identify areas of concern for public safety and place cameras in those locations that are deemed of concern
- Review of reports from speed signs and speed cameras (threshold is 1 km over speed limit)
- Critical to determine where ASE equipment is placed in areas of public safety concern only.
- Balancing the perception of a money grab and the objective of increasing public safety
- Playgrounds are currently not in the by-law as community safety zones. In order
 to include them on the ASE program they would have to be named in the by-law
 and determination of shifting traffic to other routes would need to be considered.
 It was stated that there are other measures than ASE to mitigate speeding
- Are the school zones in force 12 months out of the year when school is not in ?
 is the limit able to do this?
- Question arose that strategic installation of ASE equipment could free up OPP resources
- If ASE program is entered into, does the city have the ability to dictate where these go and what the threshold with different locations for different reasons

Motion:

Moved by Dez Bair-Patel

Seconded by Christine Reavie

That the Pembroke Upper Ottawa Valley OPP Detachment Board endorse and recommend to Council, that the City of Pembroke pursue entering agreement with the County of Renfrew for Automated Speed Enforcement on City of Pembroke Roads that meet the Ontario Provincial Government criteria using the Local Authority Services (LAS) provide solution.

Carried

c. Board Insurance Update

Presented by Clerk Charbonneau

Clerk Charbonneau presented the report.

Motion:

Moved by Councillor Lafreniere

Seconded by Christine Reavie

That the Pembroke Upper Ottawa Valley OPP Detachment Board endorse staff to enter into an insurance agreement with Intact Insurance

d. Community Watch Zone Addition – William Street

Clerk Charbonneau presented the report. A discussion was held and the following points were raised:

The presentation and discussion included the following highlights:

- boundaries for this new proposed block of the Pembroke Community Watch are best described as William Street starting from Supple Street to Herbert Street
- area was canvassed by community volunteers for interest and responses received from residents was positive.
- endorsing the initiative will see some community watch signage placed within the new zone.

Motion:

Moved by Michael St.Jean Seconded by Dez Bair-Patel

That the Pembroke Upper Ottawa Valley OPP Detachment Board approve a new Community Watch Zone with boundaries including William Street starting from Supple Street to Herbert Street

e. OPP Billing Statement

Presented by Inspector Neufeld, OPP

The report was presented for information.

Traffic Enforcement – Elgin Street Presented by Councillor Lafreniere

The presentation and discussion included the following highlights:

- There was a speed limit sign went missing from the Elgin Street playground
- Concerns over the new playground and increased pedestrian traffic in the area and discussions have been had over the anticipated further increase from new subdivision in the area and how it will grow. There are a number of mitigating factors that will help control this
- f. Notice of Motion Illegal and Toxic Drug Enforcement Measures Presented by Mayor Gervais

The presentation and discussion included the following highlights:

- Highlighted that the notice of motion will be coming to the November 5th Council meeting and has not been debated
- Committee agreed to wait for the topic to be brought to Council for discussion and decision.

9. Correspondence

• Email – Zone 2 Meeting (September 2024)

The Chair reviewed the email with the board for information.

10. Date of Next Meeting

The next meeting will be scheduled for January 2025. When a date is solidified, it will be posted on the City of Pembroke website.

11. Motion to Adjourn

Motion:

Moved by Dez Bair-Patel

Seconded by Christine Reavie

That the October 29, 2024, Pembroke Upper Ottawa Valley OPP Detachment Board meeting adjourn at 2:44 p.m.

Carried

Chair

Recording Secretary

ONTARIO PROVINCIAL POLICE



Pembroke Police Services Board
October- December 2024
Q4 Report

1/15/25, 12:59 PM Power BI

OPP Detachment Board Report Records Management System October - December 2024

			Octob							
Criminal Code	and Province	cial Sta				-1				
				October			1			
Year ChargeCategory1	Offense	2023 Count	% Change	Offence	2024 Count		Offense	2025	% Change	
				Offerice					_	
Criminal Code Non		326	20.7%		266	-18.4%	+	0	-100.0%	
Criminal Code Traff		19	5.6%		13	-31.6%		0	-100.0%	
Highway Traffic Act		80	-41.2%		87	8.8%		0	-100.0%	
Liquor Licence Act Other Violations		13	62.5%		11 39	-15.4% -37.1%		0	-100.0%	
Total		500	59.0% 6.2%		416	-37.1% - 16.8%		0	-100.0% - 100.0 %	
Total	l .	300	0.2 /0	1	/TD	10.0 70	l		100.0 70	
Voor		2023			2024	ı		2025	-	
Year ChargeCategory1	Offense	2023 Count	% Change	Offonce	Count		Offence		% Change	
				Offerice		_			_	
Criminal Code Non		1,261	19.8%		1,409	11.7%		46	-96.7%	
Criminal Code Traff		72	-36.3%		68	-5.6%		1	-98.5%	
Highway Traffic Act		453	-32.8%		406	-10.4%		5	-98.8%	
Liquor Licence Act		38	-7.3%		36	-5.3%		0	-100.0%	
Other Violations		227	-11.7%		278	22.5%		3	-98.9%	
Total		2,051	-4.1%	l	2,197	7.1%		55	-97.5%	
200	0	80	87	6	2 39	0	19 13	0	13 1	1 0
0	Criminal Code Non-Traffic				2 39 Other Viola		19 13 Criminal Co	-		1 0 cence Act
0	Criminal Code Non-Traffic		0 way Traffic Ad		other Viol	ations (-		
0	Criminal Code Non-Traffic	High	0 way Traffic Ad	t C	- Decen	ations (ode Traffic		
OTraffic Related	Criminal Code Non-Traffic d Charges	High	0 way Traffic Ad	October	- Decen	nber	Criminal Co	ode Traffid	: Liquor Li	
0Traffic Related	Criminal Code Non-Traffic d Charges	High	0 Omage Offence	October	- Decer	nber	Criminal Co	ode Traffid	Liquor Li	
Traffic Related Year ChargeCategory2	Criminal Code Non-Traffic d Charges	High	0 Omage Offence	October 2024 e Count	- Decer	nber nge Offeno	2025 ce Count	ode Traffic	Liquor Li	
Traffic Related Year ChargeCategory2 Speeding Seatbelt	Criminal Code Non-Traffic d Charges 202: Offence Count	High W Char -71.	0 (mge Offence 44%)	October 2024 e Count	- Decen	nber nge Offeno	2025 ce Count 0	ode Traffid M Cha -100.	Liquor Li	
Traffic Related Year ChargeCategory2 Speeding Seatbelt	Criminal Code Non-Traffic d Charges 202: Offence Count 2	High 3 % Char -71. -66. -23.	0 Offence Offe	October 202 e Count 1	- Decer W Chair -50.	nber owe Offene	2025 ce Count 0	% Cha -100.	Liquor Li	
Year ChargeCategory2 Speeding Seatbelt Impaired	Criminal Code Non-Traffic d Charges 202: Offence Count 2 2 13	High 3 % Char -71. -66. -23.	0 Offence Offe	October 2024 e Count 1 1 9 6	- Decer - Decer - So. -50. -30.	nber owe Offene	2025 ce Count 0 0	% Cha -100. -100.	Liquor Li	
Year ChargeCategory2 Speeding Seatbelt Impaired	Criminal Code Non-Traffic d Charges 202: Offence Count 2 2 13 3	High M Char -71. -66. -23. -25.	way Traffic Ad	October 2024 e Count 1 1 9 6	- Decer - Decer - So. -50. -30. 100.	nber nge Offend 0% 0% 8% 0%	2025 2026 Ce Count 0 0 0	% Cha -100100.	nge 0% 0% 0% 0% 0%	
Year ChargeCategory2 Speeding Seatbelt Impaired Distracted	Criminal Code Non-Traffic d Charges 202: Offence Count 2 2 13 3	High M Char -71. -66. -23. -25.	way Traffic Ad	Dctober 2024 e Count 1 1 9 6	- Decer - Decer - So. -50. -30. 100.	nber nge Offend 0% 0% 8% 0%	2025 the Count 0 0 0 0	% Cha -100100.	nge 0% 0% 0% 0% 0%	
Year ChargeCategory2 Speeding Seatbelt Impaired Distracted Year ChargeCategory2	Criminal Code Non-Traffic d Charges 202: Offence Count 2 2 13 3	High W Char -71. -66. -23. -25.	o o o o o o o o o o o o o o o o o o o	October 2024 e Count 1 1 9 6	- Decer 	nber nge Offend 0% 0% 8% 0%	2025 2026 Cee Count 0 0 0	% Cha -100100100100.	Liquor Li nge 0% 0% 0% 0% 0%	
Year ChargeCategory2 Speeding Seatbelt Impaired Distracted Year	Criminal Code Non-Traffic d Charges 2023 Offence Count 2 2 13 3 2023 Offence Count	High % Char -71662325.	o Offence Offe	October 2024 e Count 1 1 9 6 2024 e Count	- Decer - Decer - So. -50. -30. 100.	nber nge Offene 0% 0% 8% 0% Offene 0%	2025 De Count 0 0 0 2025 Exercise Count 0 0 0 0 0 0 0 0 0 0 0 0 0 0 0 0 0 0	% Cha -100100100100.	Liquor Li nge 0% 0% 0% 0% 0%	
Year ChargeCategory2 Speeding Seatbelt Impaired Distracted Year ChargeCategory2 Speeding	Criminal Code Non-Traffic d Charges 202: Offence Count 2 2 13 3 Coffence Count 15	High W Char -71. -66. -23. -25.	o Offence Offe	October 2024 e Count 1 1 9 6 2024 e Count 1 1 1 1 1 1 1 1 1 1 1 1 1 1 1 1 1 1	- Decer - Decer - Chal - 50. - 50. - 30. 100. (TD) - Chal - 20.	nber nge Offene 0% 0% 8% 0% Offene 0% 2%	2025 the Count 0 0 0 0 2025 the Count 0 0 0 0 0 0 0 0 0 0 0 0 0 0 0 0 0 0 0	% Cha -100100100100.	Liquor Li nge 0% 0% 0% 0% 0% 0% 0% 0%	
Year ChargeCategory2 Speeding Seatbelt Impaired Distracted Year ChargeCategory2 Speeding Seatbelt	Criminal Code Non-Traffic d Charges 202: Offence Count 2 2 13 3 COffence Count 15 82	High High Khar -71. -66. -23. -25. Khar -71. -13.	way Traffic Ad onge Offence 49% 55% 00% Offence 20% 77% 33%	Doctober 2024 e Count 1 1 9 6 2024 e Count 1 2 49	- Decer - Decer - So. -50. -30. 100. TD -20. -40. -32.	nber nge Offene 0% 0% 8% 0% Offene 0% 2%	2025 the Count 0 0 0 0 2025 the Count 0 0 0 0 0 0 0 0 0 0 0 0 0 0 0 0 0 0 0	% Cha -100100100100100.	Liquor Li nge 0% 0% 0% 0% 0% 0% 0% 0% 0%	
Year ChargeCategory2 Speeding Seatbelt Impaired Distracted Year ChargeCategory2 Speeding Seatbelt Impaired Distracted	Criminal Code Non-Traffic d Charges 202: Offence Count 2 2 13 3 202: Offence Count 15 82 58 22	High High Khar -71. -66. -23. -25. Khar -71. -13.	o way Traffic Address of the Congress of the C	2024 e Count 1 1 9 6 2024 e Count 1 1 9 39	- Decer - Decer - So. - 50. - 30. 100. (TD) - W Chall - Chall - Chall - Chall - Chall - Chall - So. - 30. - 30.	nber nge Offeno 0% 0% 0% 0% 0% 0% 0% 4%	2025 the Count 0 0 0 0 0 0 0 0 0 0 0 0 0 0 0 0 0 0	% Cha -100100100100100100.	Liquor Li nge 0% 0% 0% 0% 0% 0% 0% 0% 0%	
Year ChargeCategory2 Speeding Seatbelt Impaired Distracted Year ChargeCategory2 Speeding Seatbelt Impaired Distracted Year ChargeCategory2 Speeding Seatbelt Impaired Distracted	Criminal Code Non-Traffic d Charges 202: Offence Count 2 2 13 3 202: Offence Count 15 82 58 22	High High Khar -71. -66. -23. -25. Khar -71. -13.	o way Traffic Address of the Congress of the C	October 2024 e Count 1 1 9 6 2024 e Count 12 49 39 30	- Decer - Decer - So. - 50. - 30. 100. (TD) - W Chall - Chall - Chall - Chall - Chall - Chall - So. - 30. - 30.	nber nge Offeno 0% 0% 0% 0% 0% 0% 0% 4%	2025 the Count 0 0 0 0 0 0 0 0 0 0 0 0 0 0 0 0 0 0	% Cha -100100100100100100.	Liquor Li nge 0% 0% 0% 0% 0% 0% 0% 0% 0%	
Year ChargeCategory2 Speeding Seatbelt Impaired Distracted Year ChargeCategory2 Speeding Seatbelt Impaired Distracted Year ChargeCategory2 Speeding Seatbelt Impaired Distracted	Criminal Code Non-Traffic d Charges 202: Offence Count 2 2 13 3 3 Offence Count 15 82 58 22 24 • 2025	High M Char -71. -66. -23. -25. % Char -71. -13. -29. -12.	o way Traffic Address of the Congress of the C	Doctober 2024 e Count 1 1 9 6	- Decer - Decer - So. - 50. - 30. 100. (TD) - W Chall - Chall - Chall - Chall - Chall - Chall - So. - 30. - 30.	nber nge Offend 0% 0% 8% 0% Offend 0% 4% Inber	2025 the Count 0 0 0 0 0 1	% Cha -100100100100100100.	Liquor Li nge 0% 0% 0% 0% 0% 0% 0% 0% 7%	cence Act
Year ChargeCategory2 Speeding Seatbelt Impaired Distracted Year ChargeCategory2 Speeding Seatbelt Impaired Distracted Year ChargeCategory2 Speeding Seatbelt Impaired Distracted Year 2023 202	Criminal Code Non-Traffic d Charges 202: Offence Count 2 2 13 3 3 Offence Count 15 82 58 22 24 • 2025	High High Khar -71. -66. -23. -25. Khar -71. -13.	way Traffic Address of the Address o	October 2024 e Count 1 1 9 6 2024 e Count 12 49 39 30	- Decer - Decer - So. - 50. - 30. 100. (TD) - W Chall - Chall - Chall - Chall - Chall - Chall - So. - 30. - 30.	nber nge Offend 0% 0% 0% 8% 0% 0% 2% 8% 4% Inber	2025 the Count 0 0 0 0 0 0 0 0 0 0 0 0 0 0 0 0 0 0	% Cha -100100100100100100.	Liquor Li nge 0% 0% 0% 0% 0% 0% 0% 0% 7%	

Detachment: 3M - UPPER OTTAWA VALLEY

Location code(s): 3M20 - PEMBROKE

Area(s): 3172 - Pembroke, 3231 - Pembroke Downtown Core

Data source date:

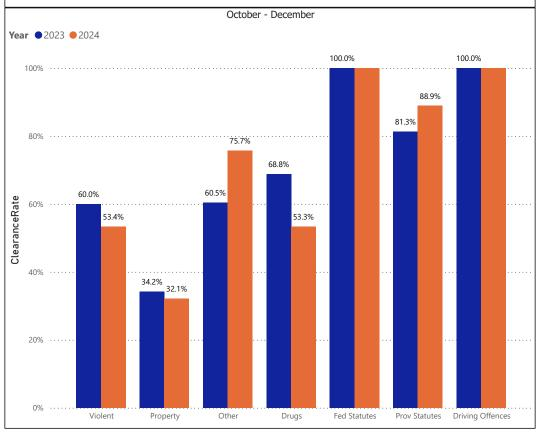
13 - Jan - 25

1/15/25, 1:02 PM Power BI

OPP Detachment Board Report Records Management System October - December 2024

			O	ctober - Dec	eml	oer					
Year	20	2023 2024 2025									
	%	% Change	%	% Change	%	% Change					
Violent	60.0%	-9.4%	53.4%	-11.0%		-100.0%					
Property	34.2%	38.1%	32.1%	-6.1%		-100.0%					
Other	60.5%	0.1%	75.7%	25.2%		-100.0%					
Drugs	68.8%	8.0%	53.3%	-22.4%		-100.0%					
Fed Statutes	100.0%	0.0%	100.0%	0.0%		-100.0%					
Prov Statutes	81.3%	-12.5%	88.9%	9.4%		-100.0%					
Driving Offences	100.0%	7.1%	100.0%	0.0%		-100.0%					

		YTD									
Year	20	023	2	024	2025						
Violation_rollup	% % Change		%	% Change	%	% Change					
Violent	63.5%	-1.6%	59.4%	-6.6%	75.0%	26.3%					
Property	27.7%	16.5%	25.4%	-8.4%	42.9%	69.0%					
Other	64.3%	7.4%	70.5%	9.7%	60.0%	-14.9%					
Drugs	70.8%	-2.9%	68.1%	-3.7%	0.0%	-100.0%					
Fed Statutes	100.0%	50.0%	100.0%	0.0%		-100.0%					
Prov Statutes	80.0%	-11.0%	84.4%	5.6%		-100.0%					
Driving Offences	97.4%	-1.1%	87.9%	-9.7%	0.0%	-100.0%					



Detachment: 3M - UPPER OTTAWA VALLEY

Location code(s): 3M20 - PEMBROKE

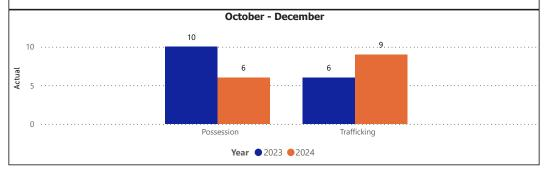
Area(s): 3172 - Pembroke, 3231 - Pembroke Downtown Core **Data source date:**13-Jan-2025

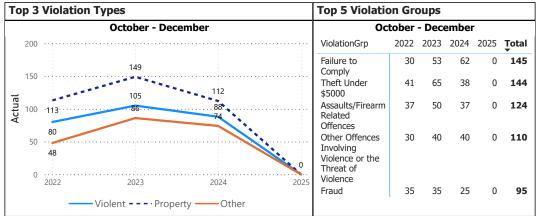
1/15/25, 1:01 PM Power BI

OPP Detachment Board Report Records Management System October - December 2024

Drug Crime											
	October - December										
ar 2023 2024 2025											
ViolationGrp	Actual	% Change	Actual	% Change	Actual	% Change					
Possession	10	11.1%	6	-40.0%	0	-100.0%					
Trafficking	6	200.0%	9	50.0%	0	-100.0%					
Importation & Production	0		0		0						
Cannabis Possession	0		0		0						
Cannabis Distribution	0		0		0						
Cannabis Sale	0		0		0						
Cannabis Importation & Exportation	0		0		0						
Cannabis Production	0		0		0						
Other Cannabis Violations	0		0		0						
Total	16	45.5%	15	-6.3%	0	-100.0%					

		ΥT	D			
Year		2023		2024		2025
ViolationGrp	Actual	% Change	Actual	% Change	Actual	% Change
Possession	44	33.3%	39	-11.4%	1	-97.4%
Trafficking	21	40.0%	28	33.3%	0	-100.0%
Importation & Production	0		1		0	-100.0%
Cannabis Possession	0		0		0	
Cannabis Distribution	0		1		0	-100.0%
Cannabis Sale	0		0		0	
Cannabis Importation & Exportation	0		0		0	
Cannabis Production	0		0		0	
Other Cannabis Violations	0		0		0	
Total	65	35.4%	69	6.2%	1	-98.6%





Detachment: 3M - UPPER OTTAWA VALLEY

Location code(s): 3M20 - PEMBROKE

Area(s): 3172 - Pembroke, 3231 - Pembroke Downtown Core

Data source date:

13-Jan-2025

Report Generated on:

15-Jan-2025 12:56:27 PM

1/15/25, 1:00 PM Power BI

OPP Detachment Board Report Records Management System October - December 2024

•				October - D	December		
Year	20)24		2025			
Туре	Total	% Change	Total	% Change			
Warning	80	5.3%	0	-100.0%			
				YTI)		
Year	20)24		2025			
Туре	Total	% Change	Total	% Change			
Warning	339	-15.5%	8	-97.6%	-		
vpe Warnin	na			October - D	December		
ïype ● Warnin	ng 80			October - D	December		1
Type ● Warnin				October - D	December	 	
80				October - D	December		
80				October - D	December		
80				October - D	December	 	
80				October - D	December	 	
00 60 60 40 40 40 40 40 40 40 40 40 40 40 40 40				October - D	December	 	0

Note: The eTicketing system was not fully implemented until the end of 2022, therefore data is only available beginning in 2023. % Change in 2023 may appear higher in this report due to the incomplete 2022 data.

Detachment: 3M - UPPER OTTAWA VALLEY

Location code(s): 3M20 - PEMBROKE

Area(s): 3172 - Pembroke, 3231 - Pembroke Downtown Core

Data source date:

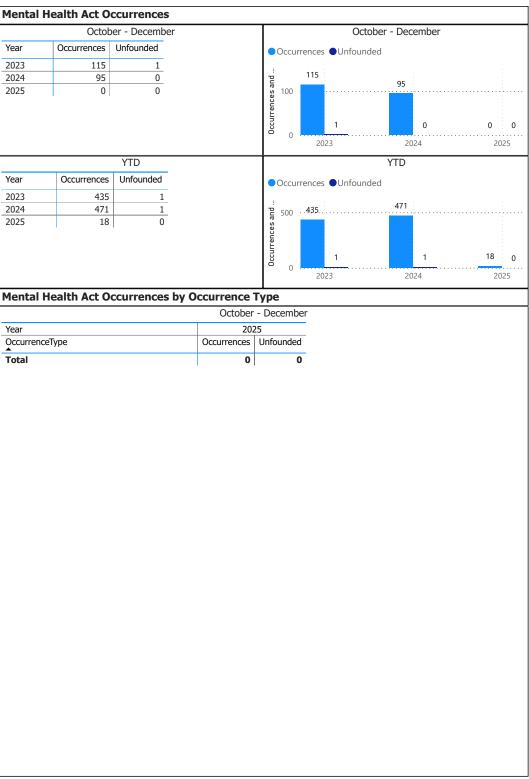
13 - Jan - 25

Report Generated on:

15-Jan-2025 1:00:02 PM

1/15/25, 1:03 PM Power BI

OPP Detachment Board Report Records Management System October - December 2024



Detachment: 3M - UPPER OTTAWA VALLEY

Location code(s): 3M20 - PEMBROKE

Area(s): 3172 - Pembroke, 3231 - Pembroke Downtown Core **Data source date:**13-Jan-2025

1/15/25, 12:58 PM Power BI

OPP Detachment Board Report Collision Reporting System October - December 2024

Motor Vehicle Col	lisions b	у Туре					
		October -	December				October - December
Year	20)23	20	024	20	025	Year ● 2023 ● 2024 ● 2025
CollisionType	Incidents	% Change	Incidents	% Change	Incidents	% Change	1011 0 2025 0 2021 0 2025
Fatal Injury	0		0		0		48
Non-Fatal Injury	4	0.0%	4	0.0%	0	-100.0%	
Property Damage Only	48	33.3%	49	2.1%	0	-100.0%	40
Total	52	30.0%	53	1.9%	0	-100.0%	
		Υ	ΓD				
Year	20)23	20	024	20	025	20
CollisionType	Incidents	% Change	Incidents	% Change	Incidents	% Change	4 4
Fatal Injury	0		0		0		0 0 0 0 0
Non-Fatal Injury	27	237.5%	25	-7.4%	0	-100.0%	5
Property Damage Only	182	30.0%	159	-12.6%	1	-99.4%	Fatal Non-F Prope
Total	209	41.2%	184	-12.0%	1	-99.5%	Injury Injury Dama Only

Data source (Collision Reporting System) date:

13-Jan-2025

Detachment: 3M - UPPER OTTAWA VALLEY Location code(s): 3M20 - PEMBROKE

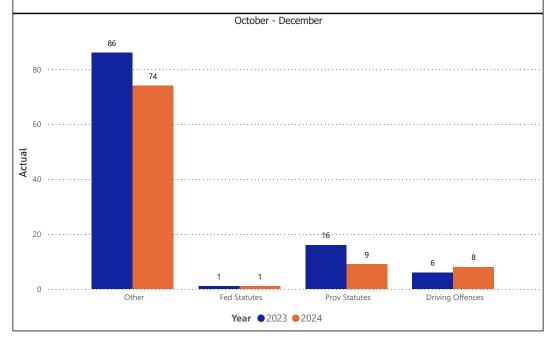
Area(s): 3172 - Pembroke, 3231 - Pembroke Downtown Core **Data source date:**13-Jan-2025

1/15/25, 1:01 PM Power BI

OPP Detachment Board Report Records Management System October - December 2024

Other Crime Oc	ther Crime Occurrences										
			0	ctober - De	cember						
Year		2023		2024		2025					
Violation_rollup	Actual	% Change	Actual	% Change	Actual	% Change					
Other	86	79.2%	74	-14.0%	0	-100.0%					
Fed Statutes	1	0.0%	1	0.0%	0	-100.0%					
Prov Statutes	16	14.3%	9	-43.8%	0	-100.0%					
Driving Offences	6	-60.0%	8	33.3%	0	-100.0%					
Total	109	39.7%	92	-15.6%	0	-100.0%					

				YTD			
Year		2023		2024	2025		
Violation_rollup	Actual	% Change	Actual	% Change	Actual	% Change	
Other	322	24.3%	339	5.3%	10	-97.1%	
Fed Statutes	3	0.0%	5 66.7%		0	-100.0%	
Prov Statutes	50	-43.8%	45	-10.0%	0	-100.0%	
Driving Offences	38	-40.6%	33	-13.2%	1	-97.0%	
Total	413	-0.5%	422	2.2%	11	-97.4%	



Detachment: 3M - UPPER OTTAWA VALLEY

Location code(s): 3M20 - PEMBROKE

Area(s): 3172 - Pembroke, 3231 - Pembroke Downtown Core **Data source date:**13-Jan-2025

1/15/25, 1:05 PM Power BI

OPP Detachment Board Report Records Management System October - December 2024

Octob	er - Decen	nber					YTD			
Fatal	2023	2024	2025		Fatal		2023	2024	2025	
∃ Fatal	3	0	0		⊟ Fat	tal	6	5	0	
non-opioid overdose	0	0	0		ne	on-opioid overdose	0	0	0	
opioid overdose	3	0	0		O	pioid overdose	6	5	0	
∃ non-Fatal	12	0	0		⊟ noı	n-Fatal	36	33	0	
non-opioid overdose	3	0	0		ne	on-opioid overdose	4	4	0	
opioid overdose	9	0	0			pioid overdose	32	29	0	
Total	15	0	0		Tot	tal	42	38	0	
atal Overdose Occu	irrences			İ	Non-F	atal Overdose	Occurre	nces		
Octob	er - Decen	nber		Ì		Octob	er - Decen	nber		
non-opioid overdose	opioid ov	erdose	9		non-c	opioid overdose	opioid ov	erdose		
3				:		12				
3					ı	12				
						12				
					10	12				
3						12				
3										
3						12				
3										
3										
3 3 3 3 3					ODoccurrences 2					
3										
3 3										
3 3						9				
3 3										
3 3 3						9				

Detachment: 3M - UPPER OTTAWA VALLEY Location code(s): 3M20 - PEMBROKE

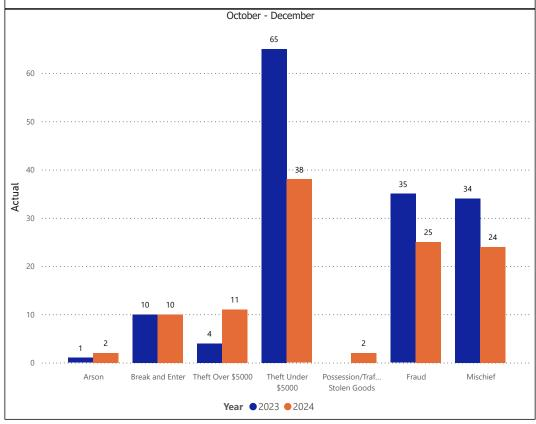
Area(s): 3172 - Pembroke, 3231 - Pembroke Downtown Core **Data source date:**13-Jan-2025

1/15/25, 1:00 PM Power BI

OPP Detachment Board Report Records Management System October - December 2024

Property Crime										
	October - December									
ear 2023 2024 2025										
ViolationGrp	Actual	% Change	Actual	% Change	Actual	% Change				
Arson	1		2	100.0%	0	-100.0%				
Break and Enter	10	0.0%	10	0.0%	0	-100.0%				
Theft Over \$5000	4	-60.0%	11	175.0%	0	-100.0%				
Theft Under \$5000	65	58.5%	38	-41.5%	0	-100.0%				
Possession/Trafficking Stolen Goods	0	-100.0%	2		0	-100.0%				
Fraud	35	0.0%	25	-28.6%	0	-100.0%				
Mischief	34	112.5%	24	-29.4%	0	-100.0%				
Total	149	31.9%	112	-24.8%	0	-100.0%				

		YTI)				
Year		2023		2024	2025		
ViolationGrp	Actual	% Change	Actual	% Change	Actual	% Change	
Arson	2		2	0.0%	0	-100.0%	
Break and Enter	49	11.4%	50	2.0%	0	-100.0%	
Theft Over \$5000	19	-44.1%	25	31.6%	1	-96.0%	
Theft Under \$5000	265	10.9%	201	-24.2%	4	-98.0%	
Possession/Trafficking Stolen Goods	3	200.0%	7	133.3%	0	-100.0%	
Fraud	160	16.8%	146	-8.8%	1	-99.3%	
Mischief	131	7.4%	137	4.6%	1	-99.3%	
Total	629	9.0%	568	-9.7%	7	-98.8%	



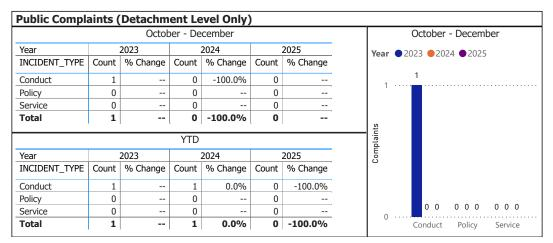
Detachment: 3M - UPPER OTTAWA VALLEY

Location code(s): 3M20 - PEMBROKE

Area(s): 3172 - Pembroke, 3231 - Pembroke Downtown Core **Data source date:**13-Jan-2025

1/15/25, 1:02 PM Power BI

OPP Detachment Board Report Records Management System October - December 2024



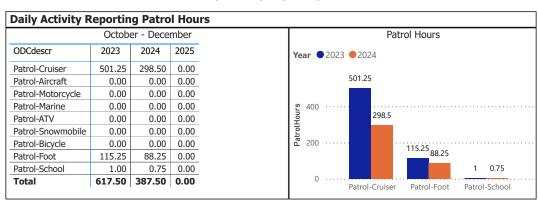
Data source: RMS Data Feed

Ontario Provincial Police, Professional Standards Bureau Commander Reports - File Manager System

Data source date:

13-Jan-2025

Daily Activity Reporting



Data source (Daily Activity Reporting System) date:

13-Jan-2025

Detachment: 3M - UPPER OTTAWA VALLEY

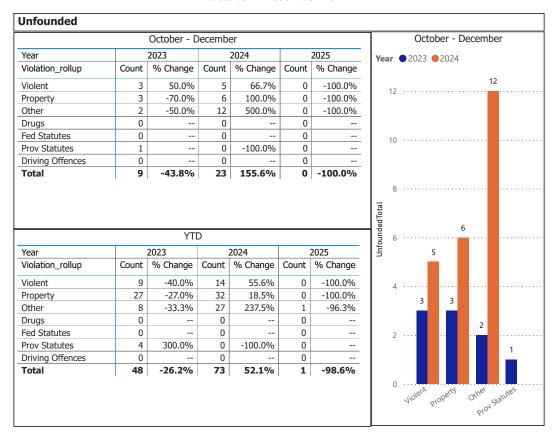
Location code(s): 3M20 - PEMBROKE

Data source date: 13-Jan-2025 Report Generated on:

15-Jan-2025 12:56:27 PM

1/15/25, 1:02 PM Power BI

OPP Detachment Board Report Records Management System October - December 2024



Detachment: 3M - UPPER OTTAWA VALLEY Location code(s): 3M20 - PEMBROKE

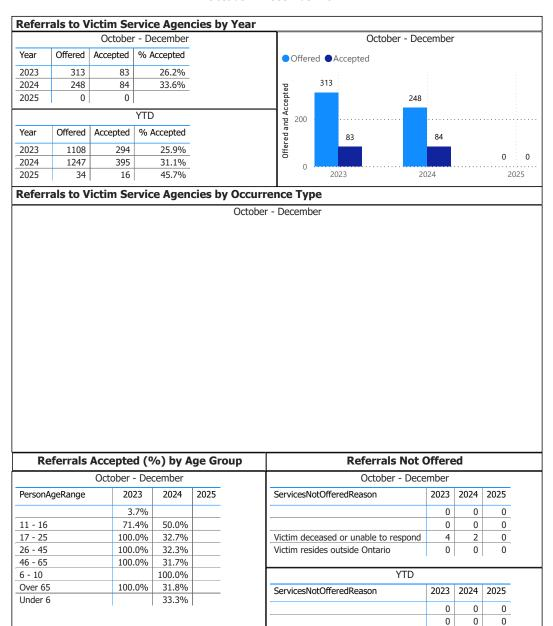
Area(s): 3172 - Pembroke, 3231 - Pembroke Downtown Core

Data source date:

13-Jan-2025

1/15/25, 1:05 PM Power BI

OPP Detachment Board Report Records Management System October - December 2024



2023 PersonAgeRange 2024 2025 4.2% 3.7% 11 - 16 86.7% 40.7% 0.0% 17 - 25 100.0% 33.2% 0.0% 26 - 45 98.4% 37.8% 55.6% 46 - 65 98.5% 38.6% 62.5% 6 - 10 83.3% Over 65 95.0% 33.0% 50.0% Under 6 100.0% 8.3% 0.0%

YTD

October - December

Total Persons Not Offered Offered

250 248

200 2023 2024 2025

13

16

18

6

0

1

Victim deceased or unable to respond

Victim resides outside Ontario

Detachment: 3M - UPPER OTTAWA VALLEY

Location code(s): 3M20 - PEMBROKE

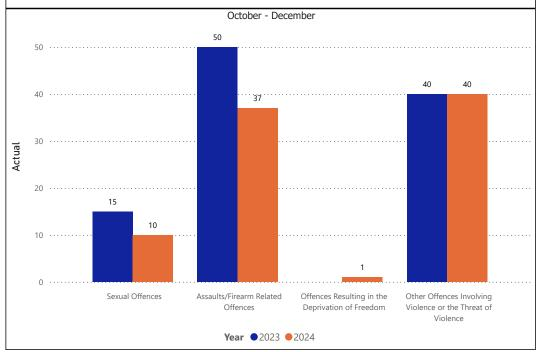
Area(s): 3172 - Pembroke, 3231 - Pembroke Downtown Core **Data source date:**13-Jan-2025

1/15/25, 1:00 PM Power BI

OPP Detachment Board Report Records Management System October - December 2024

Violent Crime						
	Octo	ber-December				
Year		2023	2024		2025	
ViolationGrp	Actual	% Change	Actual	% Change	Actual	% Change
Homicides	0		0		0	
Other Offences Causing Death	0		0		0	
Attempted Murder	0		0		0	
Sexual Offences	15	50.0%	10	-33.3%	0	-100.0%
Assaults/Firearm Related Offences	50	35.1%	37	-26.0%	0	-100.0%
Offences Resulting in the Deprivation of Freedom	0	-100.0%	1		0	-100.0%
Robbery	0		0		0	
Other Offences Involving Violence or the Threat of Violence	40	33.3%	40	0.0%	0	-100.0%
Offences in Relation to Sexual Services	0		0		0	
Total	105	31.3%	88	-16.2%	0	-100.0%

		YTD				
Year		2023	2024		2025	
ViolationGrp	Actual	% Change	Actual	% Change	Actual	% Change
Homicides	2		0	-100.0%	0	
Other Offences Causing Death	0		0		0	
Attempted Murder	0		1		0	-100.0%
Sexual Offences	54	42.1%	43	-20.4%	0	-100.0%
Assaults/Firearm Related Offences	205	19.9%	202	-1.5%	8	-96.0%
Offences Resulting in the Deprivation of Freedom	2	-71.4%	1	-50.0%	0	-100.0%
Robbery	4	33.3%	1	-75.0%	0	-100.0%
Other Offences Involving Violence or the Threat of Violence	128	-6.6%	168	31.3%	8	-95.2%
Offences in Relation to Sexual Services	0		0		0	
Total	395	11.0%	416	5.3%	16	-96.2%



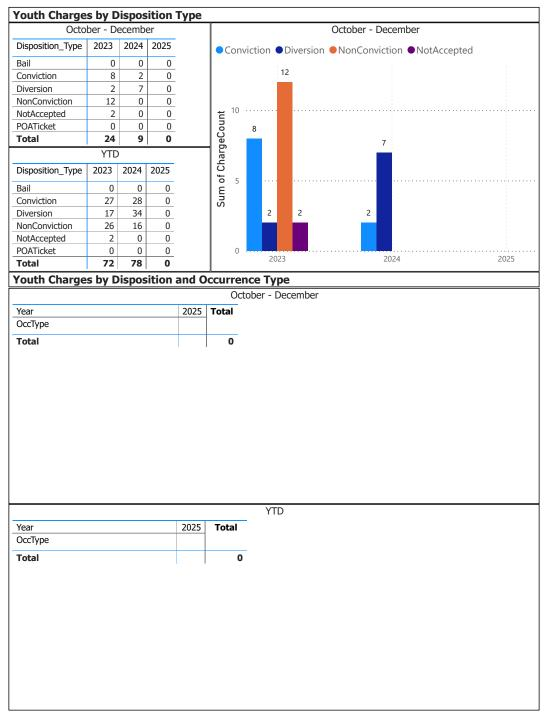
Detachment: 3M - UPPER OTTAWA VALLEY

Location code(s): 3M20 - PEMBROKE

Area(s): 3172 - Pembroke, 3231 - Pembroke Downtown Core **Data source date:**13-Jan-2025

1/15/25, 1:03 PM Power BI

OPP Detachment Board Report Records Management System October - December 2024



The tables and chart on this page present summarized youth charges by disposition and occurrence type that have been recorded in the OPP Niche RMS application. Of note... the Niche data sourced for this report page only lists youth charges that have had a disposition type entered against them. Therefore, please be aware that the counts of youth charges entries on this report page are under stating the potential sum of youth charges that are in OPP Niche RMS.

Detachment: 3M - UPPER OTTAWA VALLEY

Location code(s): 3M20 - PEMBROKE

Area(s): 3172 - Pembroke, 3231 - Pembroke Downtown Core **Data source date:**13-Jan-2025

Report Generated on:

15-Jan-2025 1:03:13 PM

1/15/25, 12:59 PM Power BI

OPP Detachment Board Report Collision Reporting System October - December 2024

				Octobe	r - Decem	ber				
Type	Мо	tor Vehicle		Motorize	ed Snow Ve	hicle	Off-Road Vehicle			
Year	Alcohol/Drugs	Incidents	% Change	Alcohol/Drugs	Incidents	% Change	Alcohol/Drugs Incidents % C		% Change	
2023	0	0		0	0		0	0		
2024	0	0		0	0		0	0		
2025	0	0		0	0		0	0		
-					YTD		0".			
Type Year	Alcohol/Drugs	tor Vehicle Incidents	% Change	Alcohol/Drugs	ed Snow Ve Incidents	nicie % Change	Oπ-F Alcohol/Drugs	Road Vehicle Incidents	e % Change	
			_			,				
2023	0	0		0	0		0	0		
2024 2025	0	0		0	0		0	0		
	ities in Deta		I	ersons Killed						
	1			I .			0.55			
Type		tor Vehicle	`hanaa		ed Snow Ve		Off-Road Vehicle Persons Killed % Chang			
Year	Persons Killed	% C	Change	Persons Killed	% C	hange	Persons Killed	% Change		
2023	C	_		0			0			
2024	C			0			0			
2025	C) [0	Į.		0			
Timo	Mo	tor Vehicle		Motoria	YTD ed Snow Ve	hido	Off	Dood Vahid	lo.	
Type Year	Persons Killed	1	Change	Persons Killed		hange	Off-Road Vehicle Persons Killed % Change			
					70 C				Julianiae	
2023	0			0			0			
2024 2025	0			0			0			
Prim	ary Causal F	actors ir	ı Fatal M	otor Vehicle	Collision	ns				
							YTD)		
	(October - [Jecember							
	(October - I		4 2025			2023		4 2025	
				4 2025 0 0	Spee	eding	2023		4 2025 0 0	
Speed			23 202			eding eding % Cha		3 2024		
Speed Speed Distra	ling ling % Change cted		23 202 0 0	0 0 0 0	Spec	eding % Char acted	nge	0 0	0 0	
Speed Speed Distra Distra	ling ling % Change cted cted % Change		23 202 0 0	0 0 0 0	Spec Distri	eding % Characted racted % Characted % Characted	nge	0 0 	0 0 0 0	
Speed Speed Distra Distra Alcoho	ling ling % Change cted cted % Change ol/Drugs	20.	23 202 0 0 0	0 0 0 0 0 0	Spee Distr Distr Alco	eding % Char racted racted % Char holDrugs	nge	0 0 0	0 0 0 0 0 0	
Speec Speec Distra Distra Alcoho	ling % Change cted cted % Change ol/Drugs ol/Drugs % Chan	20.	23 202 0 0 0	0 0 0 0 0 0	Spee Distri Distri Alco	eding % Char racted racted % Char holDrugs holDrugs %	nge	0 0 0	0 0 0 0 0 0 0 0	
Speed Speed Distra Distra Alcoho Alcoho Wildlif	ling % Change cted cted % Change ol/Drugs ol/Drugs % Chan re	20.	23 202 0 0 0 0 0	0 0 0 0 0 0 0 0	Spece Distriction Distriction Alco Alco Wild	eding % Chai racted racted % Cha holDrugs holDrugs % (nge ange Change	0 0 0 0	0 0 0 0 0 0 0 0	
Speed Speed Distra Distra Alcoho Alcoho Wildlif	ling ling % Change cted cted % Change bl/Drugs bl/Drugs % Chan fe fe % Change	20.	23 202 0 0 0 0	0 0 0 0 0 0 0 0	Spece Distriction Distriction Alco Alco Wild Wild	eding % Chai racted racted % Cha holDrugs holDrugs % l life life % Chang	nge ange Change	0 0 0 0	0 0 0 0 0 0 0 0	
Speed Speed Distra Distra Alcoho Wildlift Wildlift NoSea	ling % Change cted cted % Change olyDrugs % Change fe % Change fe % Change atbelt	20.	23 202 0 0 0 0 0 0	0 0 0 0 0 0 0 0	Speed District Alco Alco Wild Wild NoS	eding % Char racted racted % Char holDrugs holDrugs % I life life % Change eatbeltYTD	nge ange Change	3 2024 0 0 0 0 0	0 0 0 0 0 0 0 0 0 0	
Speed Speed Distra Distra Alcoho Wildlif Wildlif NoSea	ling ling % Change cted cted % Change bl/Drugs bl/Drugs % Chan fe fe % Change	20.	23 202 0 0 0 0	0 0 0 0 0 0 0 0	Speed District Alco Alco Wild Wild NoS	eding % Chai racted racted % Cha holDrugs holDrugs % l life life % Chang	nge ange Change	0 0 0 0	0 0 0 0 0 0 0 0	
Speed Speed Distra Distra Alcoho Wildlift Wildlift NoSea	ling % Change cted cted % Change olyDrugs % Change fe % Change fe % Change atbelt	20.	23 202 0 0 0 0 0 0	0 0 0 0 0 0 0 0	Speed District Alco Alco Wild Wild NoS	eding % Chairacted racted % Chairacted % Cha	nge ange Change	3 2024 0 0 0 0 0	0 0 0 0 0 0 0 0 0 0	
Speed Speed Distra Distra Alcoho Wildlift Wildlift NoSea NoSea	ling % Change cted cted % Change olyDrugs % Change fe % Change fe % Change atbelt	20.	23 202 0 0 0 0 0 0	0 0 0 0 0 0 0 0	Speed District District Alcoo Alcoo Wild Wild NoS	eding % Chairacted racted % Chairacted % Cha	nge ange Change	3 2024 0 0 0 0 0	0 0 0 0 0 0 0 0 	
Speed Speed Distra Distra Alcoho Wildlift Wildlift NoSea NoSea	ling % Change cted cted % Change olyDrugs % Change fe % Change fe % Change atbelt	20.	23 202 0 0 0 0 0 0	0 0 0 0 0 0 0 0	Speed District District Alcoo Alcoo Wild Wild NoS	eding % Chairacted racted % Chairacted % Cha	nge ange Change	3 2024 0 0 0 0 0	0 0 0 0 0 0 0 0 0 0	
Speeco Speeco Distra Distra Alcoho Alcoho Wildlit Wildlit NoSea	ling % Change cted cted % Change olyDrugs % Change fe % Change fe % Change atbelt	20.	23 202 0 0 0 0 0 0	0 0 0 0 0 0 0 0	Speed District District Alcoo Alcoo Wild Wild NoS	eding % Chairacted racted % Chairacted % Cha	nge ange Change	3 2024 0 0 0 0 0	0 0 0 0 0 0 0 0 0 0 0 0	
Speec Speec Distra Distra Alcoho Alcoho Wildlit Wildlit NoSea	ling % Change cted cted % Change olyDrugs % Change fe % Change fe % Change atbelt	20.	23 202 0 0 0 0 0 0	0 0 0 0 0 0 0 0	Speed District District Alcoo Alcoo Wild Wild NoS	eding % Chairacted racted % Chairacted % Cha	nge ange Change	3 2024 0 0 0 0 0	0 0 0 0 0 0 0 0 0 0 0 0	
Speed Speed Distra Distra Alcoho Alcoho Wildlif Wildlif NoSea	ling % Change cted cted % Change olyDrugs % Change fe % Change fe % Change atbelt	20.	23 202 0 0 0 0 0 0	0 0 0 0 0 0 0 0	Speed District District Alcoo Alcoo Wild Wild NoS	eding % Chairacted racted % Chairacted % Cha	nge ange Change	3 2024 0 0 0 0 0	0 0 0 0 0 0 0 0 0 0	

Data source (Collision Reporting System) date:

13-Jan-2025

Detachment: 3M - UPPER OTTAWA VALLEY

Location code(s): 3M20 - PEMBROKE

Area(s): 3172 - Pembroke, 3231 - Pembroke Downtown Core Data source date: 13-Jan-2025

Report Generated on:

15-Jan-2025 12:56:27 PM



Pembroke Upper Ottawa Valley OPP Detachment Board Pembroke Police Services Board 1 Pembroke Street East Pembroke, ON K8A 3J5

Pembroke Upper Ottawa Valley OPP Detachment Board Report

To: Pembroke Police Services Board

From: Victoria Charbonneau

Municipal Clerk

Date: January 30, 2025

RE: 2025 Meeting Dates Pembroke Upper Ottawa Valley OPP Detachment

Board

Recommendation:

That the Pembroke Upper Ottawa Valley OPP Detachment Board approve the 2025 meeting schedule as presented.

Background:

Per the Boards Terms of Reference, "the Board shall meet a minimum of four (4) times per year, and more frequently at the discretion of the Chair. Meetings shall be held in Council Chambers at Pembroke City Hall".

Financial Implication:

There are no financial implications associated with the Pembroke Upper Ottawa Valley OPP Detachment Board meeting schedule. The Board is supported by existing resources within the Board's operating budget. Honorariums paid are stipulated in the Council Remuneration and Expense by-law and accounted for annually in the operating budget.

Discussion:

The schedule reflected below are the proposed dates for the 2025 Meeting Dates Pembroke Upper Ottawa Valley OPP Detachment Board:

Wednesday May 21, 2025 1:00 p.m. – 3:00 p.m.

Wednesday July 23, 2025 1:00 p.m. - 3:00 p.m.

Wednesday October 22, 2025 1:00 p.m. – 3:00 p.m.

Respectfully submitted,

Victoria Charbonneau Municipal Clerk